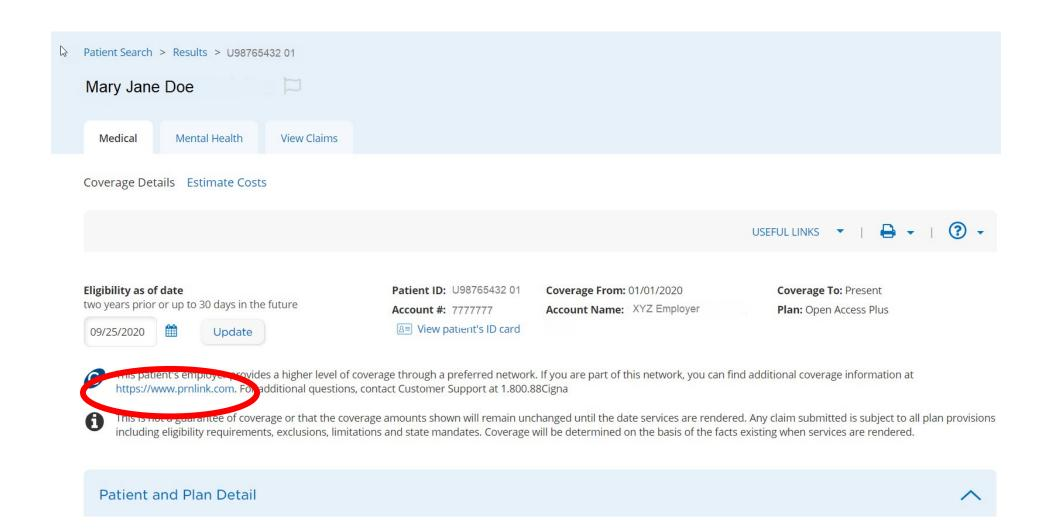
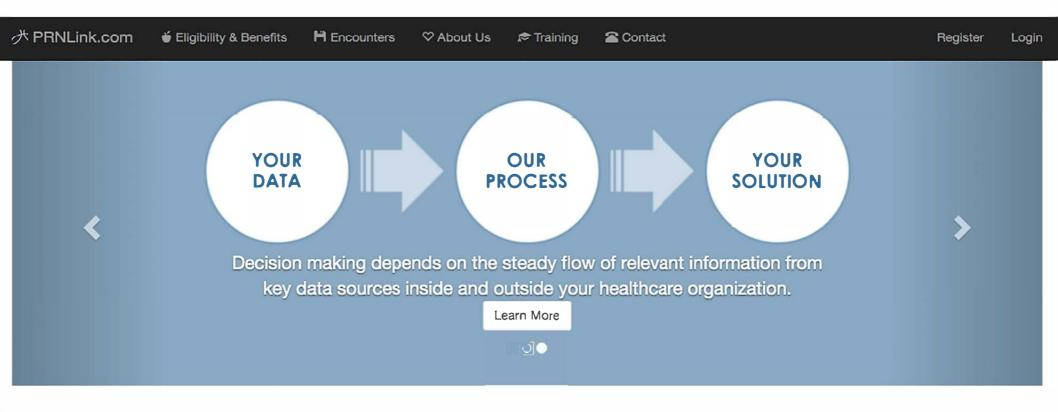
PRNLink.com Training ABC Employer Group Getting Started





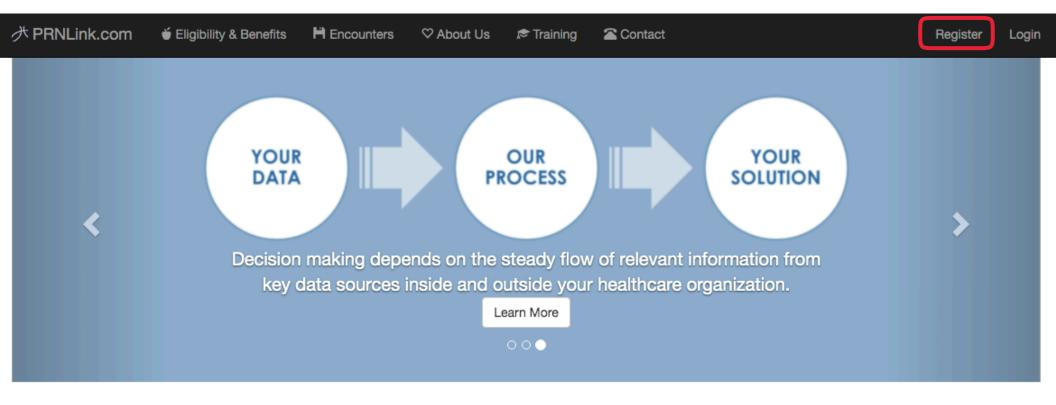


"Healthcare is sorely in need of innovation that mines operational data to guide in clinical and financial planning. PRNLink.com makes information visible and accessible to the decision makers."

- Patricia Page LaPenn, CEO

Welcome to the new and improved PRNLink.com!
This document contains a brief introduction to the site and its key features.

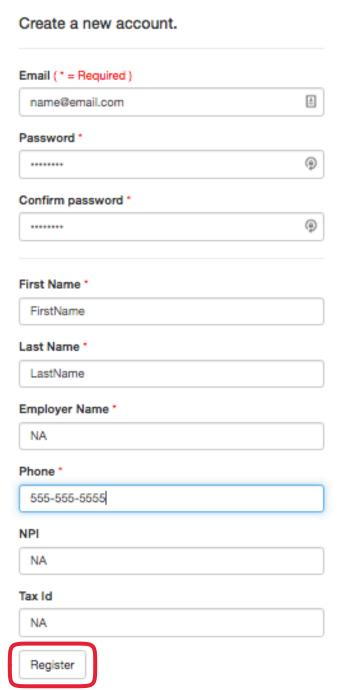
To begin, click "Register."



"Healthcare is sorely in need of innovation that mines operational data to guide in clinical and financial planning. PRNLink.com makes information visible and accessible to the decision makers."

- Patricia Page LaPenn, CEO

New User Registration



All users will need to register for a new account.

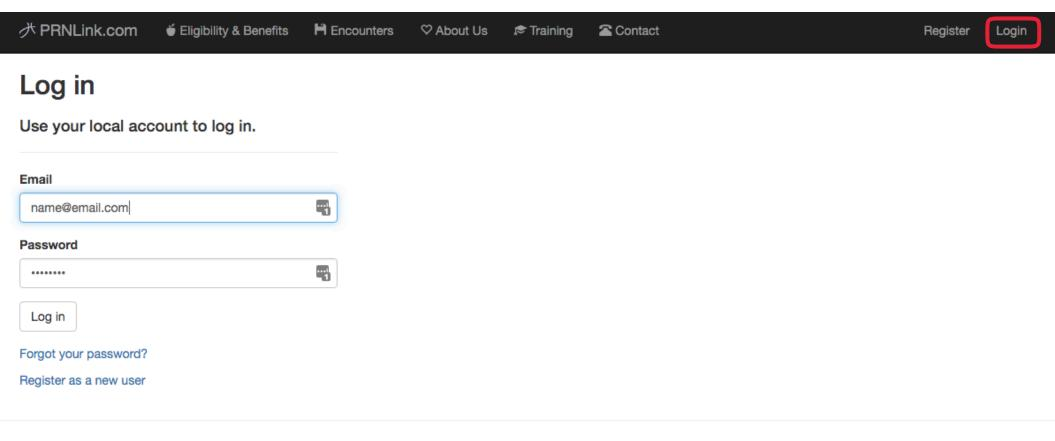
Provide the required information and click "Register."

Once your registration has been verified, you will receive an email with a link to activate your account.

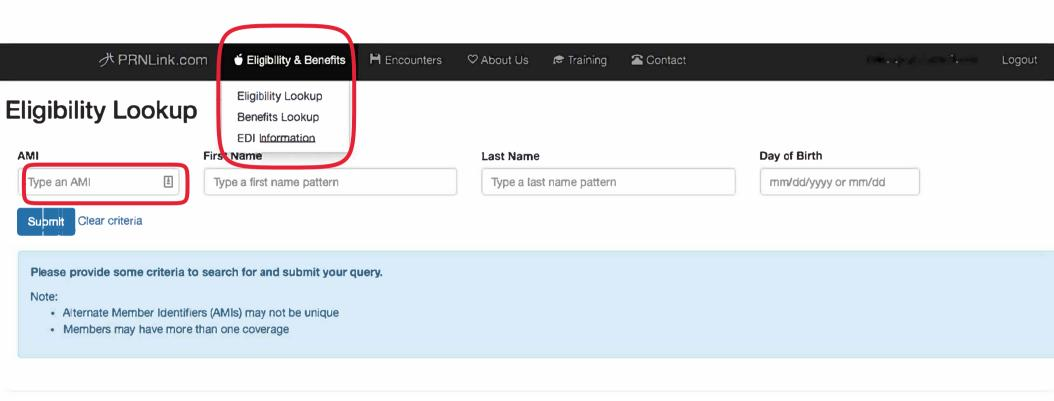
Register

Login

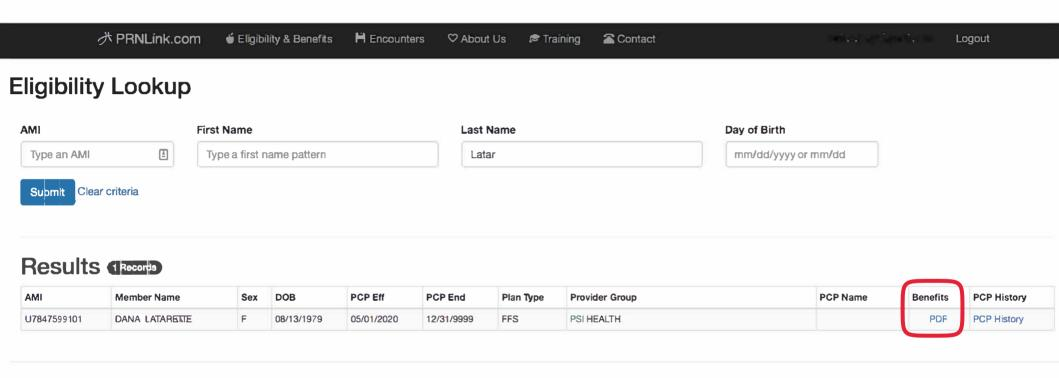
When you have an active account, click the "Login" link to access the new PRNLink.com.



Under "Eligibility and Benefits," select "Eligibility Lookup" to search for a record. Use an AMI for the quickest search.

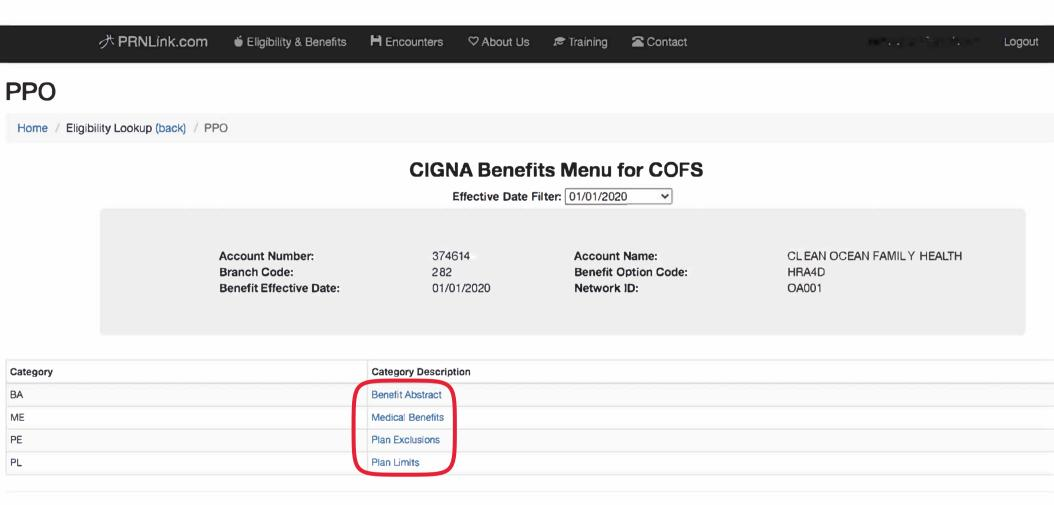


If a member has PPO benefits, only one link will be listed in the Eligibility Lookup under "Benefits."



2019 - PRNLINK.com - All rights reserved. V.1.37.1244

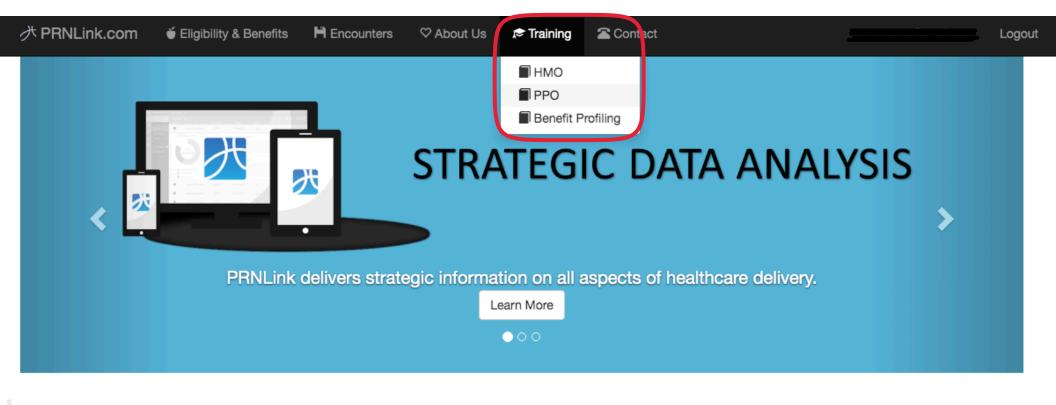
The PPO Report includes links to benefits documents.



Links from the PPO Report page open as PDFs.

| | | | 1 / 1 | | | |
|--|--|---|--|--|--|--|
| | | | | | | |
| | | | | | | |
| Member ID: | 4845376 | 3788 | AMI: | | 3356987 | |
| Member Nar | | GACE | End Da | | /9999 | |
| Benefit Option | on Code: LF34 | | Branch | Code: PALT | ' | |
| | Benefi | 4 | Im N | etwork | Out of I | Network |
| | | | In-N | etwork | Out-01- | Network |
| Physiciar | n Services - (| Office Visits | | | | |
| | fice Visit – Prima | ry Care Physician | | Care Physician | 550 Primary Ca | are Physician |
| (PCP) | | | | | PCP) deductib | |
| • PCP (| copay applies to O | B-GYN & Midwives | • • | | , | |
| Physician Of | fice Visit – Specia | alist | \$50 Specialist | | 75 Specialist | deductible |
| Inpatient | | |) p p | | | |
| - | | | | | | |
| Innatient Hos | nital Facility Sen | vices | After the plan | | After the plan d | |
| Semi-Private | | k: Limited to the ser | met, your plar mi-private negotiate | n pays 80% I d rate / Out-of-Netwo | net, your plan property in the second | pays 60% emi-private rate |
| Semi-Private Private Room Special Care Out-of-Networ • Include | Room: In-Network: Limit Units (Intensive (In | k: Limited to the ser ited to the semi-privicare Unit (ICU), Criccul daily room rate bilitation - your plan pervices where plan om / Urgent Care | met, your plar mi-private negotiater ate negotiated rate itical Care Unit (CC) pays based or deductible applies | n pays 80% d rate / Out-of-Network: Lin CU)): In-Network: Lin n where you re a are noted with a care | net, your plan rk: Limited to s lited to semi-prited to the neg eceive ser lited (^). | pays 60% emi-private rate rivate rate otiated rate / |
| Semi-Private Private Room Special Care Out-of-Networ • Include | Room: In-Network: Limits (Intensive (Intensi | k: Limited to the ser ited to the semi-privicare Unit (ICU), Cr CCU daily room rate bilitation - your plan pervices where plan om / Urgent Care cility | met, your plar mi-private negotiated ate negotiated rate itical Care Unit (CC) pays based of deductible applies Outpatient Prof | n pays 80% d rate / Out-of-Network: Lin CU)): In-Network: Lin n where you re s are noted with a co fessional Services | net, your plan rk: Limited to s lited to semi-pri ited to the neg eceive ser aret (^). | pays 60% emi-private rate rivate rate otiated rate / vices |
| Semi-Private Private Room Special Care Out-of-Networ Includ | Room: In-Network: Limit Units (Intensive (In | k: Limited to the ser ited to the semi-privicare Unit (ICU), Criccul daily room rate bilitation - your plan pervices where plan om / Urgent Care | met, your plar mi-private negotiater ate negotiated rate itical Care Unit (CC) pays based or deductible applies | n pays 80% d rate / Out-of-Network: Lin CU)): In-Network: Lin n where you re a are noted with a care | net, your plan rk: Limited to s lited to semi-prited to the neg eceive ser lited (^). | pays 60% emi-private rate rivate rate otiated rate / |
| Semi-Private Private Room Special Care Out-of-Networ Includ | Room: In-Network 1: In-Network: Limit Units (Intensive of the Limited to ICU/of les Inpatient Rehalt Ce of Service Note: Se Emergency Roof In-Network \$175 per visit admitted) then | k: Limited to the serited to the semi-privicare Unit (ICU), Cr CCU daily room rate bilitation - your plan pervices where plan om / Urgent Care cility Out-of- | met, your plar mi-private negotiated ate negotiated rate itical Care Unit (CC pays based or deductible applies Outpatient Prof | n pays 80% d rate / Out-of-Network: Lin CU)): In-Network: Lin n where you re s are noted with a co fessional Services | net, your plan rk: Limited to s rk: Limited to s rited to semi-pr rited to the neg receive ser ret (^). *Am In- Network | pays 60% emi-private rate rivate rate otiated rate / vices bulance Out-of- |

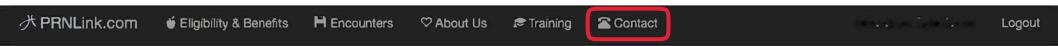
This guide is housed on PRNLink.com under "Training."



"Healthcare is sorely in need of innovation that mines operational data to guide in clinical and financial planning. PRNLink.com makes information visible and accessible to the decision makers."

- Patricia Page LaPenn, CEO

Thank you for using the new PRNLink.com! Please let us know if you have any questions.



Contact PRNLink.com

Questions?

PRNLink.com understands your business needs. We have been managing 'at risk healthcare' for over 15 years. We will love to help. Call us at (800) 249-9031 or send an email to support@prnlink.com.